

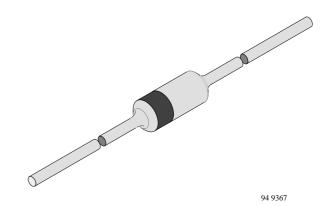
1N4148.1N4448

Vishay Semiconductors

Fast Switching Diodes

Features

- Silicon Epitaxial Planar Diodes
- Electrically equivalent diodes: 1N4148 – 1N914 1N4448 – 1N914B



Extreme fast switches

Applications

Order Instruction

Туре	Type Differentiation	Ordering Code	Remarks	
1N4148	$1 = 100 \times 100 = 1000 = 1000$	1N4148–TAP	Ammopack	
	$V_{RRM} = 100 V, V_F@I_F 10mA = 1 V$	1N4148–TR	Tape and Reel	
1N4448	V _{RRM} = 100 V, V _F @I _F 100mA = 1 V	1N4448–TAP	Ammopack	
		1N4448–TR	Tape and Reel	

Absolute Maximum Ratings

T_i = 25°C

Parameter	Test Conditions	Туре	Symbol	Value	Unit
Repetitive peak reverse voltage			V _{RRM}	100	V
Reverse voltage			V _R	75	V
Peak forward surge current	t _p =1µs		I _{FSM}	2	А
Repetitive peak forward current			I _{FRM}	500	mA
Forward current			١ _F	300	mA
Average forward current	V _R =0		I _{FAV}	150	mA
Bower dissipation	I=4 mm, T _L =45 °C		PV	440	mW
Power dissipation	l=4 mm, T _L ≦25 °C		PV	500	mW
Junction temperature			Τ _i	200	°C
Storage temperature range			T _{stg}	-65+200	°C

Maximum Thermal Resistance

T_i = 25°C

Parameter	Test Conditions	Symbol	Value	Unit	
Junction ambient	I=4 mm, T _L =constant	R _{thJA}	350	K/W	

Vishay Semiconductors



Electrical Characteristics

$T_j = 25^{\circ}C$

Parameter	Test Conditions	Туре	Symbol	Min	Тур	Max	Unit
Forward voltage	I _F =5mA	1N4448	V _F	0.62		0.72	V
	I _F =10mA	1N4148	V _F			1	V
	I _F =100mA	1N4448	VF			1	V
Reverse current	V _R =20 V		I _R			25	nA
	V _R =20 V, T _j =150 °C		I _R			50	μA
	V _R =75 V		I _R			5	μA
Breakdown voltage	I _R =100μA, t _p /T=0.01, t _p =0.3ms		V _(BR)	100			V
Diode capacitance	V _R =0, f=1MHz, V _{HF} =50mV		CD			4	pF
Rectification efficiency	V _{HF} =2V, f=100MHz		ղ _r	45			%
Reverse recovery time	I _F =I _R =10mA, i _R =1mA		t _{rr}			8	ns
	$I_{F}=10\text{mA}, V_{R}=6\text{V}, i_{R}=0.1\text{xI}_{R}, \\ R_{L}=100\Omega$		t _{rr}			4	ns

Characteristics (T_j = 25° C unless otherwise specified)

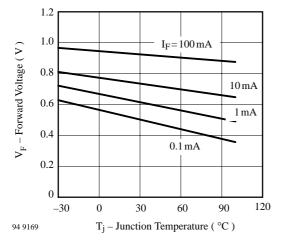


Figure 1. Forward Voltage vs. Junction Temperature

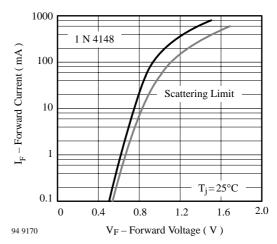


Figure 2. Forward Current vs. Forward Voltage



1N4148.1N4448

Vishay Semiconductors

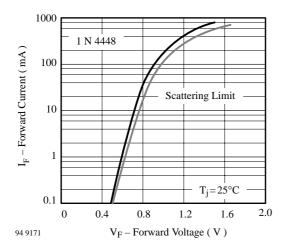


Figure 3. Forward Current vs. Forward Voltage

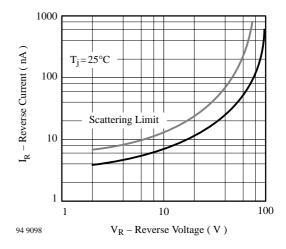
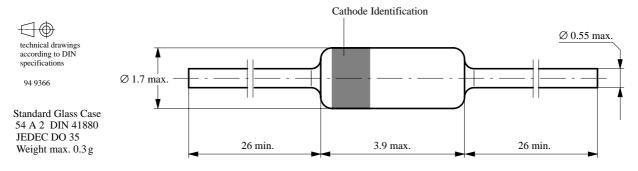


Figure 4. Reverse Current vs. Reverse Voltage

Dimensions in mm



1N4148.1N4448

Vishay Semiconductors



Ozone Depleting Substances Policy Statement

It is the policy of Vishay Semiconductor GmbH to

1. Meet all present and future national and international statutory requirements.

2. Regularly and continuously improve the performance of our products, processes, distribution and operating systems with respect to their impact on the health and safety of our employees and the public, as well as their impact on the environment.

It is particular concern to control or eliminate releases of those substances into the atmosphere which are known as ozone depleting substances (ODSs).

The Montreal Protocol (1987) and its London Amendments (1990) intend to severely restrict the use of ODSs and forbid their use within the next ten years. Various national and international initiatives are pressing for an earlier ban on these substances.

Vishay Semiconductor GmbH has been able to use its policy of continuous improvements to eliminate the use of ODSs listed in the following documents.

- 1. Annex A, B and list of transitional substances of the Montreal Protocol and the London Amendments respectively
- 2. Class I and II ozone depleting substances in the Clean Air Act Amendments of 1990 by the Environmental Protection Agency (EPA) in the USA
- 3. Council Decision 88/540/EEC and 91/690/EEC Annex A, B and C (transitional substances) respectively.

Vishay Semiconductor GmbH can certify that our semiconductors are not manufactured with ozone depleting substances and do not contain such substances.

We reserve the right to make changes to improve technical design and may do so without further notice. Parameters can vary in different applications. All operating parameters must be validated for each customer application by the customer. Should the buyer use Vishay-Semiconductors products for any unintended or unauthorized application, the buyer shall indemnify Vishay-Telefunken against all claims, costs, damages, and expenses, arising out of, directly or indirectly, any claim of personal damage, injury or death associated with such unintended or unauthorized use.

> Vishay Semiconductor GmbH, P.O.B. 3535, D-74025 Heilbronn, Germany Telephone: 49 (0)7131 67 2831, Fax number: 49 (0)7131 67 2423

This datasheet has been download from:

www.datasheetcatalog.com

Datasheets for electronics components.